



Improving Refrigeration Maintenance with Tech Assist

What is Tech Assist?

Tech Assist is a web application that provides a single source to view store, rack, case and work order information from a laptop or tablet. It is designed for Managers, Experts and Technicians to help them manage, advise, direct, and support field technicians to resolve refrigeration issues faster, correctly, and with more confidence. The application provides the following

- Store Viewer overview of the entire refrigeration status for the store, rack summaries, list of cases with details, case health observations, and recent work orders.
- Rack Viewer rack health, circuit performance, compressor performance, suction pressure analysis, superheat analysis, receiver float level, and recent work orders.
- **Case Viewer** case health score and observations, case telemetry, case list and details for other cases on the circuit and rack, case asset information and parameter settings, detailed case data, and recent work orders for the case and rack.
- **Explorer** standard and customized visualizations of the entire Tech Assist Refrigeration Data Set with hover for details and click through to view specific stores and cases.
- My Tech Assist Stores create your own list of stores and view a performance summary and a list of your stores with additional store details.
- **Store History** view the history of key measures for a store.
- Leaderboard view a list of all service delivery (HVAC/R) managers along with the current health, 60-day average health, and health improvement for their stores.

Tech Assist also provides PDF Reports that are attached to Work Orders within Service Channel. See the separate Tech Assist PDF Reports fact sheet for more information.

Where does the data come from?

Walmart's systems (ioT and IMS) continuously gather refrigeration data from store controllers. Tech Assist receives, analyzes, and formats this data for viewing multiple times a day. Tech Assist also continuously receives Work Order data from Service Channel.

How do I access Tech Assist?

Use the browser on your laptop or tablet to go to <u>https://techassist.app</u>, enter your email address, retrieve the Verification Code from your email, enter it, and click "Verify and Login to Tech Assist".

How does Tech Assist Improve Refrigeration Maintenance?

Tech Assist improves Refrigeration Maintenance in the following ways:

- **Technician Time Savings** Tech Assist reduces the time for data collection, root case analysis, resolution time, and call-in assistance time.
- More Effective Resolutions provides the data to determine root cause more accurately.
- **Proactive Maintenance** -identifying and resolving recurring issues, hot spots, and the unhealthiest assets and stores.

How can I provide feedback and request new capabilities?

If you have questions, problems or suggestions, email us at <u>feedback@tech-assist.com</u>.

pg. 1

Improving Refrigeration Maintenance with Tech Assist



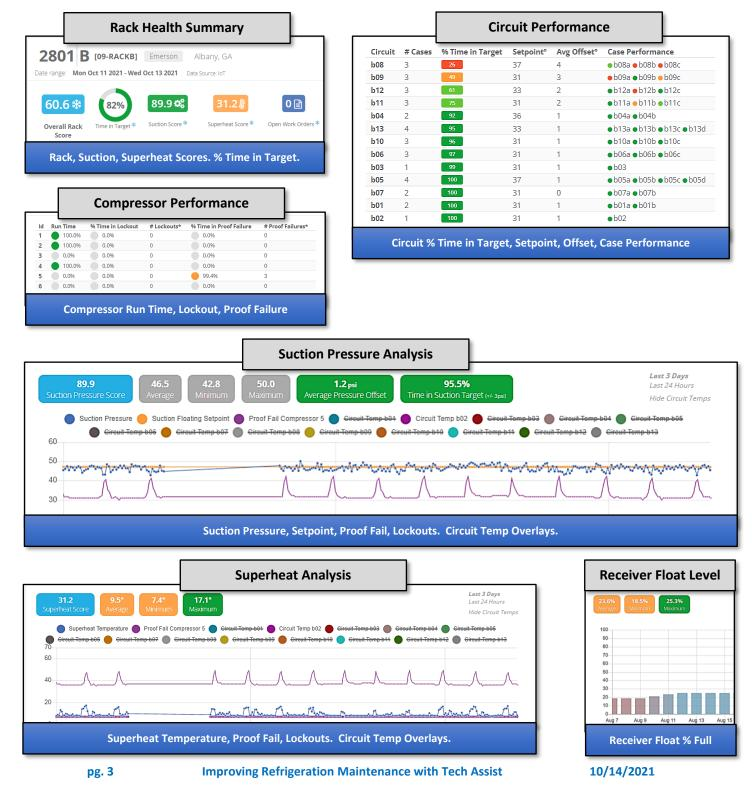








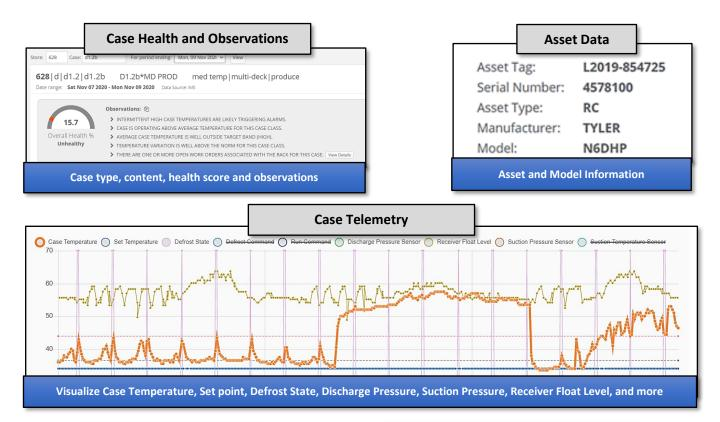
Tech Assist Rack Viewer







Tech Assist Case Viewer



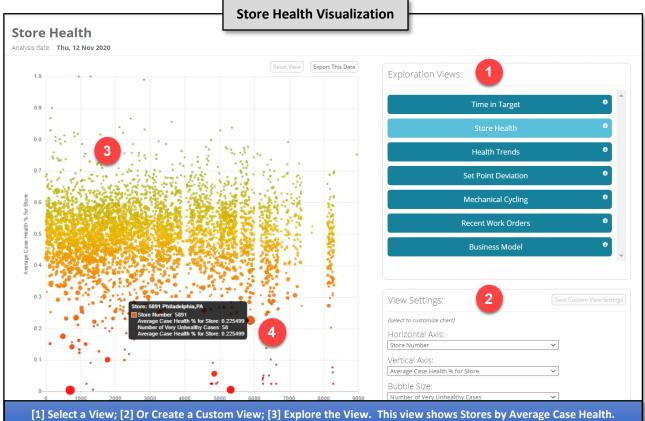
bakery	average_defrost_recovery_duration	33.04	34.81	Average time (in minutes) for tempe	perature to stabilize after defrost off comman		
Sancery		stdev_defrost_recovery_duration	23.60	12.54	Standard deviation of defrost recover	ery time	
Target Temp:	31°	average_defrost_recovery_temp	6.50	 1.10 0.82 	Average temperature reached after defrost recovery Standard deviation of defrost recovery temperature Average temperature at start of defrost Standard deviation of defrost start temperature		
Cut In Temp:	33°	stdev_defrost_recovery_temp average_defrost_start_temp	7.64	 0.82 34.44 			
Cut Out Temp:	29°	stdev_defrost_start_temp	7.76	1.16			
Super Heat:	2.5	average_max_defrost_temp	46.33	45.25	Average max temperature reached of	during defrost	
Saturated Suction Temp:	28°						
Saturated Suction Temp.	20	View Case Meas	sures (omnarie	on with Other Ca	ases in this class	
Defrost Type:	от	View Case Meas	sures, C	omparis	on with Other Ca	ases in this class	
-					on with Other Ca		
Defrost Type: Defrost Term Type:	OT tme	Rec	ent W	/ork Oi	ders for this (
Defrost Type: Defrost Term Type: Defrost Term Temp:	OT tme 0°	Rec Work Order Summary for this Case/	ent W	/ork Oi	ders for this (Case	
Defrost Type: Defrost Term Type: Defrost Term Temp: Defrost / Day: Defrost Time (min):	OT tme 0° 6	Rec Work Order Summary for this Case/	ent W	Ork Or	ders for this (Problem		
-		View Case Meas	sures, C	omparis	on with Other Ca	ases in this class	
Defrost Type: Defrost Term Type: Defrost Term Temp: Defrost / Day:	OT tme 0° 6	Rec Work Order Summary for this Case/	ent W	Ork Or	ders for this (Case	
Defrost Type: Defrost Term Type: Defrost Term Temp: Defrost / Day: Defrost Time (min):	OT tme 0° 6 L2019-854725	Rec Work Order Summary for this Case/ Date Created Work Order ID Asset	ent W Rack (Lest 30 days Status	Ork Oi	ders for this (Problem	Case	
Defrost Type: Defrost Term Type: Defrost Term Temp: Defrost / Day:	OT tme 0° 6 L2019-854725	Rec Work Order Summary for this Case/ Date Created Work Order ID Asset	ent W Rack (Lest 30 days Status	Ork Oi	ders for this (Problem	Case	

Improving Refrigeration Maintenance with Tech Assist





Tech Assist Explorer



Bubble Size = # of Unhealthy Cases. Bubble Color = Avg Case Health; [4] Mouse over for details. Click to go to Store Viewer.



Improving Refrigeration Maintenance with Tech Assist

10/14/2021





Tech Assist Store History & Leaderboard



				_		Lead	erboard		L				
133 5,000 # SDM Managers # Stores Measured		476,677 # Cases Measured Average Improvement			See Your Stores in Tech Assist					Find Name: Filter By:		All ~	Show
Select the ^{\$} to see more information. IL SDM Manager		ii Posit	ion *	ഥ WM Manager	11 FN	/I Subregion	اة Current Time in Target % ^{\$}	17 60 E	ay Avg % *	Improvement Se	core *	ाः Trends (7/30 D	ay) *
George Carranza-Leon (CBRE)	* Leader	1	† 2	Randy Dunne	12	-13	74.99	69	68.91	4.32 (70.67 → 74	1.99)	<u> ተ / ተ</u>	
Eli Arballo (CBRE)	✿ Top Ten	2		Tyler Matejovsky	12	-07	75.11	71	68.86	4.21 (70.91 → 75	5.11)	^/	
Cesar Ramirez (CBRE)	🕁 Top Ten	3	4	Randy Dunne	12	-16	71.22	94	66.50	3.97 (67.25 → 71	.22)	<u>ተ/ተ</u>	
Bryan Tims (Insource)	☆ Top Ten	4		James McAlester	13	1-2	74.90	70	68.89	3.63 (71.27 → 74	1.90)	<u>ተ/ተ</u>	
Andy Willis (Insource)	☆ Top Ten	5	-	Tommy James	10	-12	75.53	75	68.63	3.58 (71.95 → 75	i.53)	<u>ተ/ተ</u>	
Carl Fussell (Insource)	😭 Top Ten	6	↑ 3	Joshua Thaxton	16	-15	71.37	105	65.92	3.45 (67.92 → 71	.37)	<u>ተ/ተ</u>	
Ron Callahan (CBRE)	☆ Top Ten	7	† 1	Randy Dunne	12	-18	79.86	14	74.16	3.44 (76.42 → 79	9.86)	^/	
Jared Livingston (City FM)	🕁 Top Ten	8	↓ 2	KC Shiflett	11	-02	75.39	55	70.04	3.44 (71.95 → 75	i.39)	<u>ተ/ተ</u>	
Gustavo Ortiz (CBRE)	☆ Top Ten	9	* 8	Tyler Matejovsky	12	-08	75.54	51	70.26	3.23 (72.31 → 75	5.54)	<u>ተ/ተ</u>	
Carl Camacho (CBRE)	☆ Top Ten	10	† 2	Randy Dunne	12	511	74.73	64	69.39	3.22 (71.51 → 74	1.73)	^/	
Harry Alfonso (Insource)		11	↓ 10	Jeremiah Barrett	10	-19	69.55	116	64.42	3.05 (66.50 → 69	9.55)	^ / ^	
Philip Kile (Insource)		12	↓ 1	Gary Dann	10	L11	77.57	36	71.58	3.00 (74.58 → 77	7.57)	ተ / ተ	
Joshua Scott (City FM)		13	₩3	KC Shiflett	11	-02	64.67	130	59.78	2.78 (61.89 → 64	1.67)	^ / ^	

List of all SDMs (HVAC/R Managers) ranked by Improvement, Current % Time in Target, 60 Day Avg Time in Target

Improving Refrigeration Maintenance with Tech Assist

10/14/2021